

inomed 13

ADVANCED LARYNGEAL MONITORING









Neuromonitoring in Thyroid surgery

The Ultimate Reliability in Recurrent Laryngeal Nerve Monitoring

Combining the synergistic effects of individual key technologies, the unique ALM technology provides the highest reliable complete solution for RLN monitoring.

With 8 long measuring contacts, instead of the conventional 2 or 4 contacts, the ALM tube offers optimal signal recording of the M. vocalis. The 360° surface sensor coverage ensures ultimate signal stability, independent from tube rotation. The innovative and user-friendly Channel Select Software always selects and displays the strongest signal precisely. All signals are displayed acoustically and visually via the C2 Xplore.

The C2 Xplore is known as a smart specialist for various surgical applications, and is the result of inomed's several years of experience and intensive research in the field of intraoperative neuromonitoring. Especially developed for use in thyroid surgery, the C2 Xplore offers ultimate reliability and best signal quality in RLN monitoring. These pioneering technologies build an end-to-end solution for innovative and seamless nerve monitoring.

Together with more than 25 years of expertise, ALM represents the most innovative cutting-edge technology in thyroid surgery to date.



INTRAOPERATIVE NEUROMONITORING recommended by guidelines

Neuromonitoring is recommended for redo-operation in thyroid surgery by the German Society for General and Visceral Surgery – German Association of Endocrine Surgeons. Therefore, documenting the monitoring process and implementing it as rapidly and intuitively as possible are of critical importance in thyroid surgery.

The C2 Xplore offers a 2D LED scanner to quickly read patient data from barcodes and even from QR codes, effortless integration of data into the patient management system, and many other possibilities for straightforward and fast reporting. The documentation process is supported by an integrated database, on which all measurement and patient data is stored on a long-term basis. The data can be subsequently recalled at any time.

¹ Deutsche Gesellschaft für Allgemein- und Viszeralchirurgie e.V. (DGAV), Leitlinie Operative Therapie benigner Schilddrüsen-

Advanced Laryngeal Monitoring

Smart technology for a new dynamic monitoring in thyroid surgery

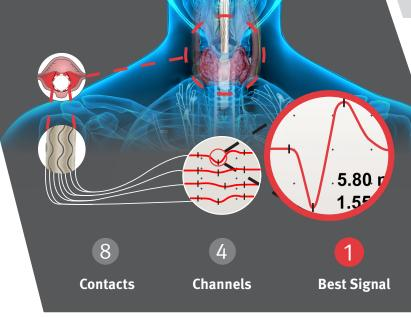
> RECORDING



- Multifunctional combination of a clear PVC ET tube and a surface electrode delivers the best possible EMG signal recording from the vocal cords.
- Easy placement of the recording electrode at the vocal cords is supported by an extended length of the sensor pads
- >> Ultimate signal stability resulting from 360° surface sensor coverage with 8 long electrode contacts, even if the tube is rotated or shifted vertically
- >> Clearly visible blue inflation line and pilot balloon to prevent accidental cutting
- >> Standard sized latex and DEHP free tube
- >> Low profile surface and smooth bevelled tube tip to avoid tracheal injuries
- >> Simple connection to monitoring system, thanks to a single connector
- >> Multiple depth markers
- >> Cylindrical high volume, low pressure cuff

Laryngeal Electrode Select

- Reliable signal recording resulting from the 360 degree sensor surface with 8 electrode contacts
- Signal stability due to multiple channel recording and the automatic signal selection by the Select Software
- >> Extended recording surface allows easy placement at the vocal cords
- >> Extraordinary value for money
- >> Can be used **universally** on all PVC tubes




ALM Technolo

> SYSTEM

Channel Select

- Reliable detection of muscle responses even under poor signal conditions
- Automatic selection of the optimal trace from the 4 recording channels of the Laryngeal Electrode Select or the ALMTube



HL7-Ready

Network communication based on the HL7 standard for synchronization with the hospital management system





> STIMULATION


delta electrode

- >> Easy positioning on the vagus nerve
- >>> Simple and secure application on the vagus nerve ensures good contact resulting in a stable signal for continuous monitoring
- >> Easy removal from the vagus nerve thanks to an optimized shape and elasticity of the electrode body

Smart trend function

Continuous recurrent laryngeal nerve monitoring made simple. Trend and alarm functions help to **detect nerve irritations** and early signs of possible nerve impairment. The new nerve detection sound technology provides intuitive feedback for hand-guided stimulation and vagus monitoring. Vagus nerve monitoring may be performed during bipolar electrocautery without artifact sounds.

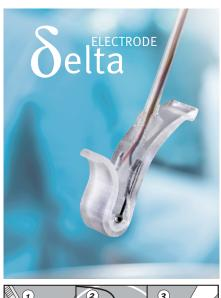
Up to three alarm thresholds for amplitude and latency can be individually set up in the trend settings. If the limits are exceeded, the user will be notified about the signal changes visually and acoustically. The threshold values can be configured individually with relative or absolute values.













ALIV Features



8 contact **Laryngeal Electrode Select** for EMG signal recording at the vocal cords.



C2 Xplore with its

Channel Select Software

– acquires, selects and
displays the optimum

muscle signal.

stability – 8 recording contacts and automatic selection of the optimal channel due to the C2 Xplore.

ALM Tube for ultimate signal



Stable and reliable continuous vagus monitoring thanks to the specially designed **delta Electrode** from inomed.







Smart trend software

feature including free configurable alarm thresholds for continuous vagus monitoring.



All stimulation responses are automatically stored on a long-term basis. Waveforms can be selected for the report during use via the intelligent **comment function** of the



C2 Xplore.

For the comment allocation, comments that have already been set are displayed in an intuitive manner.



Screenshot function for easy and quick creation of screenshots.

Pollowing the surgery, a patient report can be created with one touch to be filed in the patient record at the press of a button. Reports can be generated with or without a trend graph.




Accessories

inomed 13



Art. No. 508 288

C2 Xplore
for intraoperative nerve
monitoring.
Easy to use Neuromonitor with
two integrated stimulation
channels,loudspeaker,
footswitch and mains lead



Art. No. 508 541

Application package Thyroid and ENT

consisting of software license, "Thyroid and ENT" Head box and license for 4-Channel recording



ALM Tube

ALM Tube with a variety of inner diameters for EMG recording, 4 channels with ground electrode, clear PVC tube, Murphy type, latex free

- > single-use
- > EO sterilized

Art. No. 530 845

ALM Tube inner diameter of 7 mm

Art. No. 530 846

ALM Tube inner diameter of 7.5 mm

Art. No. 530 847

ALM Tube inner diameter of 8 mm



Art. No. 522 623

DELTA-Electrode

with sterile connection cable

Stimulation electrode for

continuous vagus monitoring

> single-use

> EO sterilized



Art. No. 530 855

Laryngeal Electrode Select,
for tube with 6-7 mm inner diameter

Adhesive surface 32 x 29,7 mm,
electrode surface 685 mm², with
neutral adhesive electrode

> single-use

> EO sterilized

Art. No. 530 856

Laryngeal Electrode Select,
for tube with 7-9mm inner diameter

Adhesive surface 37 x 37,6 mm,
electrode surface 1057 mm², with
neutral adhesive electrode
> single-use
> EO sterilized



Competence in neuro

inomed Medizintechnik GmbH Im Hausgruen 29 79312 Emmendingen (GERMANY)

Tel. +49 7641 9414-0 Fax +49 7641 9414-94 info@inomed.com www.inomed.com